

USACE SWG Summer 2017 Stakeholder Partnering Forum Sean Strawbridge – Deputy Executive Director & COO



Moving America's Energy











CCSC-CIP 27 Year Project History & Authorized Improvements

- 1990 Authorized by Congress to Study Channel Improvements
- 1994 Reconnaissance Report Completed
- 2003 Chief's Report Released
- 2007 Project Authorized by Congress (WRDA 2007)
- 2009 Limited Reevaluation Report (LRR) Completed for LQ
- 2011 Construction Initiated:
 - La Quinta Ship Channel Extension
 - BU Site Shallow Water Habitat
 - Ecosystem Restoration Feature at Ingleside-on-the-Bay complete
- 2012 Construction of Ecosystem Restoration Features
- 2012 LRR and 902 for CCSC for Deepening, Widening and **Barge Shelves Complete**
- 2013 Federal Assumption of Maintenance Agreement Executed for Deepening of La Quinta Channel Extension to -45' MLT
- 2014 Project Re-authorized by Congress (WRRDA 2014) at New Cost
- 2015 Limited Reevaluation Report Completed to Update Economics of Remaining Elements
- 2016 Water Infrastructure Improvements for the Nation Act
 - Modernizes the cost share depth for channel projects over 50 feet
 - Clarifies that remaining separable elements of the Channel Improvement Project have been authorized and can begin the next phase of work
 - Includes feasibility studies:
 - LQ Channel widening & deepening
 - New turning basin near the entrance to the Inner Harbor
 - Increase the size of existing turning basins
- 2017 Design Agreement Expected to be Executed to Design Entrance Channel and Cut B
- 2017 Project Partnership Agreement (PPA) Expected to be Executed for Construction of Main Channel and Barge Lanes













\$50 Billion in regional investment

Over \$150 Billion in Economic Activity for the United States

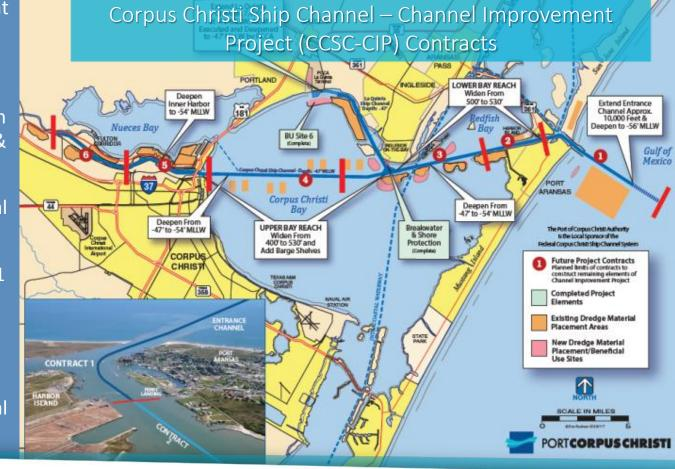
CCSC-CIP - \$35 billion annually in additional goods value exports & reduce the trade deficit

CCSC-CIP - \$100 million in annual transportation cost savings

Nearly 80,000 related jobs and 1 million induced jobs nationally

Over \$20 billion in economic activity for the State of Texas

Over \$350 million in state & local taxes





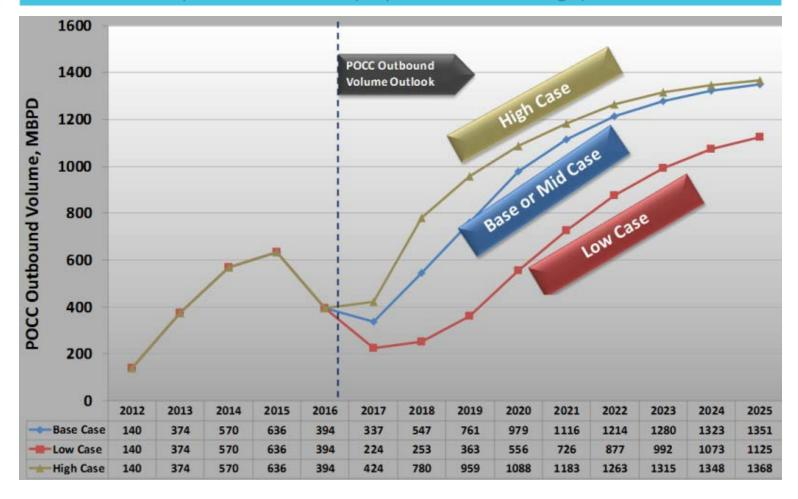








Port Corpus Christi Primary Hydrocarbon Throughput Volumes



connect with us: portofcc.com



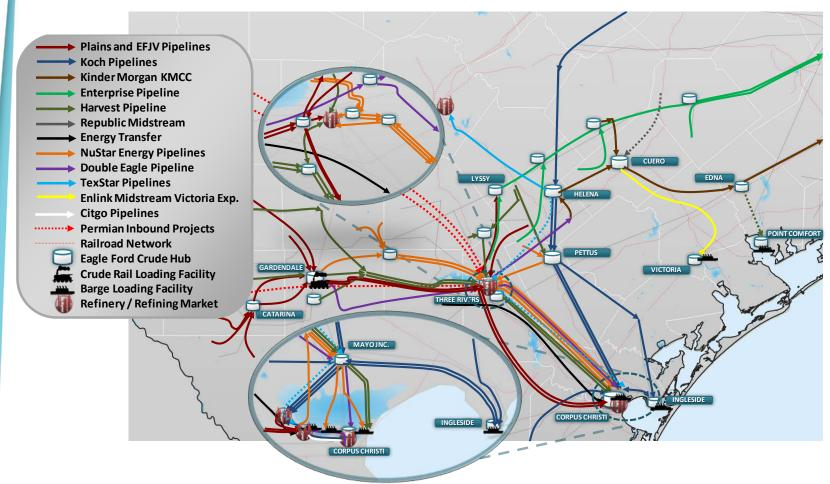








Crude Pipeline System to Corpus Christi



connect with us: portofcc.com







Thank You!

QUESTIONS?

